TSM REFLOW OVEN 2019





COMPANY INFORAMTION

- **1. COMPANY OVERVIEW**
- **2. COMPANY HISTORY**
- 3. CUSTOMERS
- 4. WHY TSM
- **5. PRODUCTION FACILITY**

PRODUCT INFORMATION

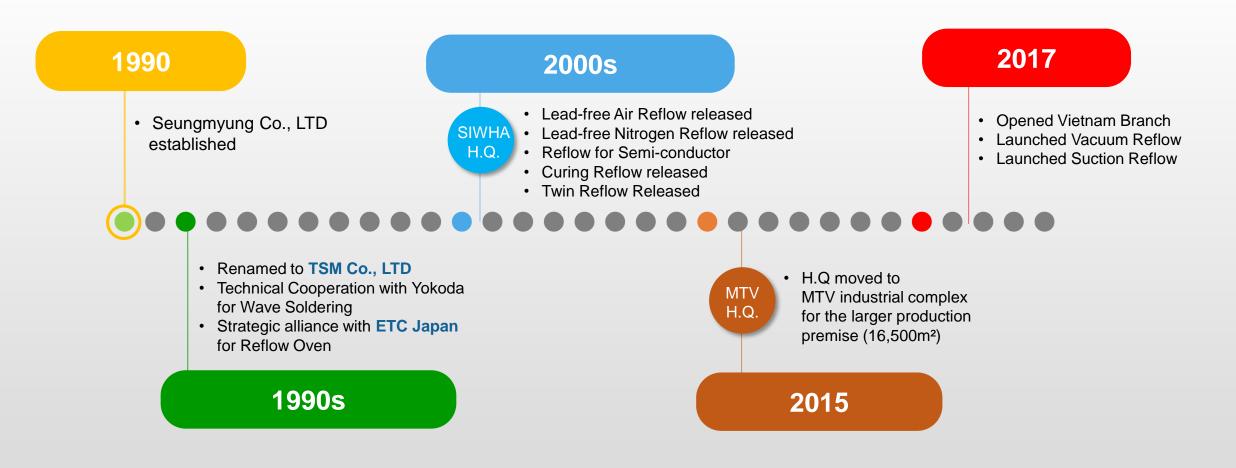
- **1. REFLOW LINE-UP**
- 2. AIR REFLOW
- 3. N2 REFLOW
- 4. VACUUM REFLOW
- **5. SUCTION REFLOW**
- 6. PSA N2 GENERATOR

COMPANY OVERVIEW

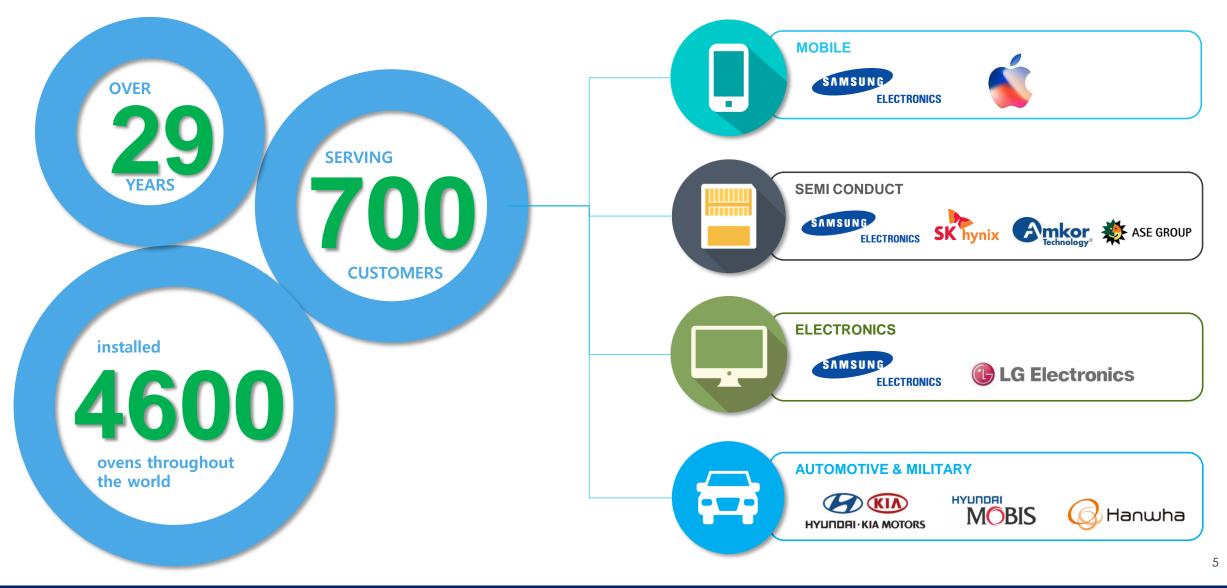
NAME	TSM CO., LTD
ESTABLISHED	JANUARY 9, 1990
CEO	KYU BONG, PARK
WORK FORCE	60 people
HQ & FACTORY	57 MTV 26RO, 20 BEON GIL, SIHEUNG SI, GYEONGGI DO, KOREA
BUSINESS	REFLOW OVEN, PSA (NITROGEN GENERATOR)
PRODUCTION FACILITY	16,500 M ²
APPROVAL	ISO 9001, ISO14001, GOST, S-MARK, CE
WEBSITE	www.tsms.kr



MILESTONES







Ver 1.1

Why TSM ?

KOREA NO. 1 REFLOW OVEN & PSA BRAND

Over the past 29 years, TSM has been supplying 1st class reflow oven solutions and services to internationally renowned manufacturers for wide application from electronics, automotive to semi-conductors.

Fully equipped with in-house machining job center including Laser cutting machines and CNC multi-functional sheet-metal machines, TSM is able to deliver the customized solutions with the satisfactory services and the best operational performance at the best delivery schedule from one-stop manufacturing process.



WORLD 1ST CLASS QUALITY STANDARD

- Proven Quality chosen by Apple & Samsung
- 100% Made in Korea
- 100% Made of World-class component brand



FULL PRODUCT RANGE

- Air, N2, Vacuum all available
- Wide range of Application area from Consumer electronics, automotive, semi-conductors, Mobiles
- Customization available

LOWEST OPERATION COST

- Fail-proof Operation
- Designed for Lowest Energy Consumption
- Minimum maintenance & Maximum Production



ENGINEERING INNOVATION

- Smart Monitoring & System management
- World-first Built-in PSA in Reflow system
- Patented Flux Management

No SOLDE

PRODUCTION FACILITY

- 16,500 m² newly opened Production Site
- 100 units of Reflow Ovens for Monthly Production
- Industry's Best Delivery Schedule
- Customization available
- In-house Machining & Job Center fully equipped
 - 2 Laser Machines
 - 5 Bending Machines
 - Welding Machine
 - Grinding Machine
 - NCT Machine
 - Multi-Functional Platform



Product Information

- 1. REFLOW FULL LINE-UP
- 2. MAJOR FEATURES

p11

p12

p17

p21

p25

p28

- 3. AIR REFLOW
- 4. NITROGEN REFLOW
- 5. VACUUM REFLOW
- 6. PSA N2 GENERATOR



REFLOW OVEN FULL LINE-UP



FL Wid Pro

FLEXIBILTIY Wide Selection of Reflow available for Product, Factory Space, Budget



SUPERB ENERGEY EFFICIENCY

Energy saving structure for accurate PPM Control, Multi-step Start-up and Heat management Excellent Thermal Management



EASY TO USE OPERATION

Operator Friendly Monitoring & Intuitive Operation Real Time O2 PPM Control Real Time Temperature Profile



ENVIRONMENT FRIENDLY

Lead-free Soldering Low CO2 emission



INDUSTRY 4.0 Smart Moniitoring & Management by Central PC Remote Control

9

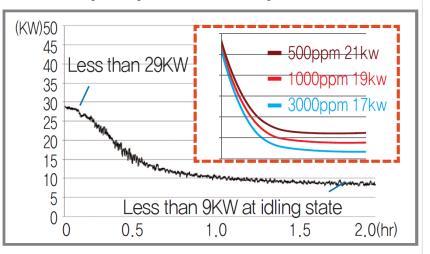





S

ERIES

ULTRA ENERGY SAVING - Multi-step Sequential Start-up



EXELLENT HEAT MANAGEMENT & THERMAL EFFICIENCY



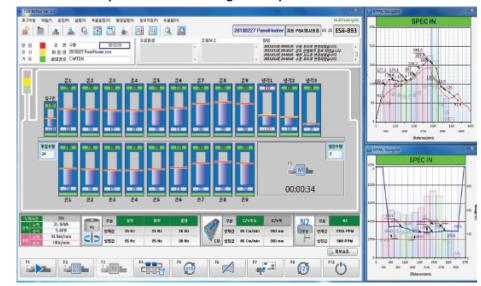
High Power Motor ensures highly reliable heat distribution and minimizes the temperature deviation.

RTPM

Real time temperature profile monitoring system * OPTIONAL



OPERATOR-FRIENDLY GRAPHIC INTERFACE Intuitive Temperature Monitoring & Fail-proof Maintenance Alarm



AIR

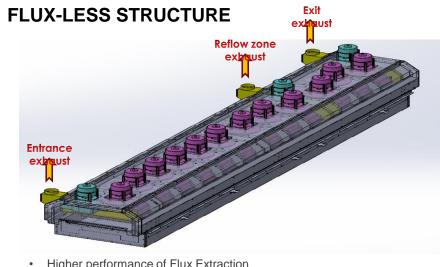
ス

NO

MINIMUM COST OF OWNERSHIP



- Best Price-to-Performance Feature ٠
- Industry's lowest operational cost from high energy efficiency ٠
- Lowest Downtime and Maximized productivity •



Higher performance of Flux Extraction


Ensures the machine cleaner and soldering quality •

Ensured Durability & Reliability



- World-best Brand Core components like Omron PLC, Fuji Inverter
- Specially treated steel structure to prevent the distortion from the heat •
- Overheat Alarm sensors for Blower Motor

EXEPTIONAL COOLING PERFORMANCE



- Multi-zone Air Cooling standard, Water cooling optional
- Guarantees the optimum soldering capability
- Minimizes heat loss and results in low power consumption

AIR

O √

DIMENSION (TRA I-F82)

Model Numbering

Model Series

TRA□-f 10 2 SOW

(M)

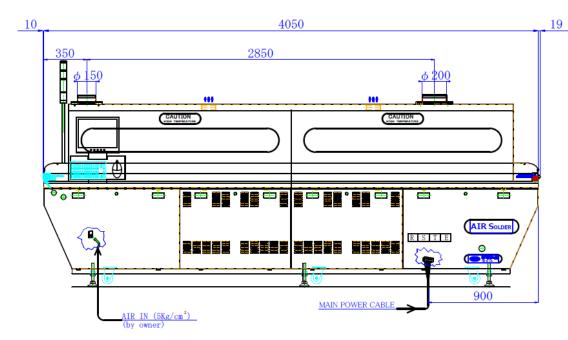
Heating Zone Count

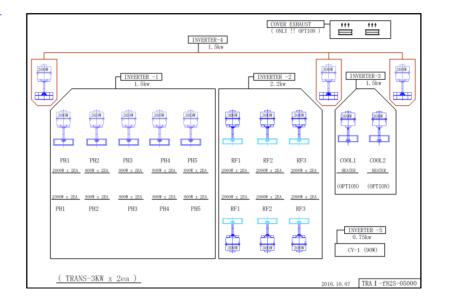
Wide Width D: Dual / (): Single

(Items not indicated correspond to (M)

Heating Zone Size

Cooling Zone Count







Start-up : 35kw (standard) Operation : 10kw

specification

MODEL	TRA I-F71	TRA I-F82S	TRA I-F82	TRA I-F92	TRA I-F93	TRA I-F123
PCB SIZE (MM)	50 ~ 460 (500MM OPTIONAL)					
TOTAL HEATING LENGTH (MM)	2,000	2,190	2,590	2,900	2,900	3,840
ONE HEATING ZONE LENGTH (MM)	310	258	258	310	310	310
ON-ROAD LENGTH(MM)	900 ± 20					
OFF-ROAD LENGTH(MM)			900	± 20		
TOP HEATING ZONES	7	8	8	9	9	12
BOTTOM HEATING ZONES	7	8	8	9	9	12
COOLING ZONES	1	2	2	2	3	3
CHAIN (ATT SYS CHAIN)	0	0	0	0	0	0
CONVEYOR SPEED	0.3 ~ 1.6M / MIN					
CONVEYOR TYPE	CHAIN + Option (Anti-warp or Mesh)					
REPEATABILITY	± 1 °					
TEMPERATURE ACCURACY	± 1 °					
SET-UP TIME	30 ~ 40 min					
PROFILE CHANGE TIME			15 ~ 3	30 min		
PCB COUNTER			Ye	es		
PROFILE FUNCTION			OPT	ION		
SELF DIAGONOSIS			Messag	e Alarm		
PCB HEIGHT (TOP/BOTTOM) (MM)			25/	/20		
COOLING TYPE			AIR CO	OLING		
CONTROL TYPE	PC CONTROL					
MONITOR			LCD MC	ONITOR		
SOFTWARE			WINDO	OWS 8		
BLOWER FAN INVERTE CONTROL	0	0	0	0	0	0
CONVEYOR WIDTH PC CONTROL	OPTION					
CONVEYOR DRIVING INVERTER CONTROL	0	0	0	0	0	0
PLC KIT	0	0	0	0	0	0
TEMPERATURE KIT	0	0	0	0	0	0
POWER SUPPLY	3P 380V OR 220V (50/60HZ) or OTHERS, AVAILABLE ON DEMAND					
AIR PRESSURE	5 KG/CM ²					
AVERAGE POWER CONSUMPTION IN OPERATION	10KW	10KW	10KW	11KW	11KW	13KW
WEIGHT (KGS)	1100	1300	1500	1750	1800	2700

- The very best of Nitrogen Reflow Oven in every aspects of soldering quality, energy saving, flux recovery
- Achieved the industry's lowest N2 consumption level
- Excellent Thermal management thru RTPM(Real-time Thermal Profile Management)
- Maintenance-free design
- Unbeatable Cost of Ownership
- PSA built-in type, Dual Flux Management System available



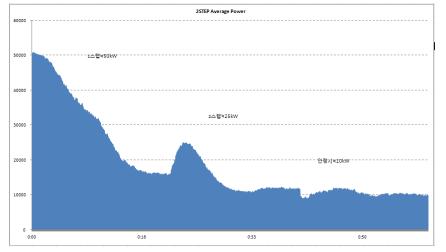
ZN N

R

EFLOW

ULTRA ENERGY SAVING

9KW when stabilized(based on TRN II E-93M)



RTPM

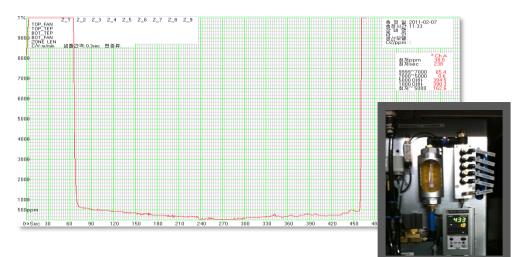
Real time temperature profile monitoring system with T-profiler



OPERATOR-FRIENDLY GRAPHIC INTERFACE



RPPM Minimum N2 Consumption & Perfectly balanced N2 PPM level



* OPTIONAL

FLUX MANAGEMENT SYSTEM



- Exhibits highly efficient flux recollection and reduces contaminants
- · Extended PM cycle and improved maintainability

AUTO FAILURE DETECTION & ALARM SYSTEM





CHAIN OIL LEVEL ALRAM

FLUX LEVEL ALARM

MAINTENANCE FREE DESIGN





- Optimized Convection Efficiency
- Overheat prevention sensor
- Operating even at 140 °C
- Guaranteed Productivity

One-Touch Detachable FMS

- Easy Maintenance
- Extendable for Dual FMS

Interlocking to High-power N2 Generator

- Built-in or External(optional)



17

specification

MODEL	TRN II-E93M	TRN II-E102S	TRN II-E103S	TRN II-E103M	TRN II-E123M	TRN II-E132M
PCB SIZE (MM)	50 ~ 460					
TOTAL HEATING LENGTH (MM)	3,000	2,780	2,780	3,310	4,030	4,350
ONE HEATING ZONE LENGTH (MM)	310	258	258	310	310	310
CONVEYOR HEIGHT (MM)			900	± 20		
TOP HEATING ZONES	9	10	10	10	12	13
BOTTOM HEATING ZONES	9	10	10	10	12	13
COOLING ZONES	3	2	3	3	3	2
CHAIN (ATT SYS CHAIN)	0	0	0	0	0	0
CONVEYOR SPEED	0.3 ~ 1.6M / MIN					
CONVEYOR TYPE	CHAIN + Option (Anti-warp or Mesh)					
SET-UP TIME	30 ~ 40 min					
PROFILE CHANGE TIME	15 ~ 30 min					
PCB COUNTER	Yes					
PROFILE FUNCTION	OPTION					
SELF DIAGONOSIS	Message Alarm					
PCB HEIGHT (TOP/BOTTOM) (MM)			25/	20		
FLUX MANAGEMENT SYSTEM	0	0	0	0	0	0
COOLING TYPE			AIR CO	OLING		
N2 GAS	0	0	0	0	0	0
O2 ANALYZE	0	0	0	0	0	0
N2 GAS CONSUMPTION			8-18 1	Nm³/h		
AUTO O2 PPM CONTROL	0	0	0	0	0	0
N2 CONTROL UNIT	0	0	0	0	0	0
CONTROL TYPE	PC CONTROL					
MONITOR			LCD MC	NITOR		
SOFTWARE	WINDOWS 7/8					
BLOWER FAN INVERTE CONTROL	0	0	0	0	0	0
CONVEYOR WIDTH PC CONTROL	OPTION					
CONVEYOR DRIVING INVERTER CONTROL	0	0	0	0	0	0
PLC KIT	0	0	0	0	0	0
TEMPERATURE KIT	0	0	0	0	0	0
POWER SUPPLY	3P 380V OR 220V (50/60HZ) or OTHERS, AVAILABLE ON DEMAND					
AIR PRESSURE	5 KG/CM ²					
LENGTH (MM)	5,590	5,050	5,370	5,900	6,660	6,660

18

Revolutionary Voidless Reflow System

- Ultimate Void-free Reflow System Less than 1% of Void Area
- Maximized soldering quality guaranteed
- IR Convection Heating System
- Optimal for inline Mass Production Achieved 30 sec. TACT time
- Eco-friendly, Lowest Energy Consumption
- Fully equipped with highly-advanced Flux Collection System



RSV/RNV S

スト


()


Ultamate Voidless Soldering

- Less than 1% Void Area achievable

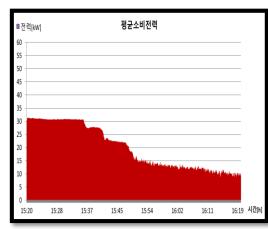


N2 ONLY SOLDERING






Ultra Energy Saving Structure



30KWh Start-up, 9 KWh Operation Industry's Best Power Consumption



Super Excellent Heat Insulation Structure Low Energy Consumption and CO2 emission

20

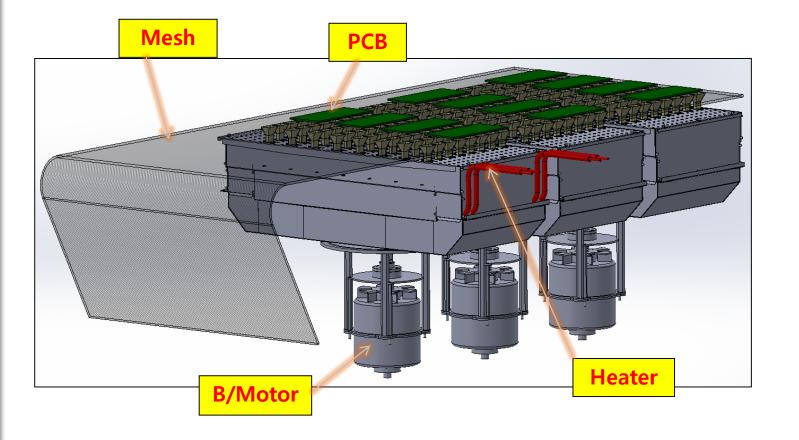
OPTIMUM REFLOW SOLUTION FOR SEMI-CONDUCTOR PRODUCTION

- Best designed for Flip Chip process
- Innovative Jig-less process ensures significant cost saving
- Remarkable improvement of failure rate
- Patent-protected Suction Process Only TSM !!!



(

EMI-CONDUC



- Optimum Mesh Flatness for Flip Chip Bonding Process
- Suction level Control & Monitoring System for Individual Zone Level
- SMEMA Interface
- JIG-LESS Structure



BEST PRACTICE & PROVEN REFERENCE !

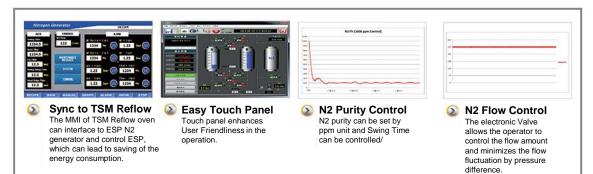
CUSTOMER : PROCESS :	S* ELECTRONICS FLIPCHIP BONDING				
Application	BEFORE	AFTER	BENEFIT		
LSI	lia	Bare PCB	NO JIG COST	V	
LSI	Jig		LOW COLD SOLDERING	V	
Memory	Bare PCB	Bare PCB	60% REDUCTION OF FAILURE RATE	V	



ESP Series

New Generation PSA Nitrogen Generator

- Easily Used and Intuitively understood by GUI (Graphic User Interface)
- Compact Design for effective space management
- Easy installation & relocation
- Lowest Noise suitable for indoor use
- · Simple control of O2 purity through intuitive touch panel
- · Operation interlocked with TSM reflow oven



N2

G

ENE

RATOR



Proven Solutions for Reflow Soldering System

sales@tsms.kr www.tsms.kr